

Vermont WIC Annual Grocer Training Effective October 2022

MODULE 1 Vermont WIC and Grocers: Overview









What is WIC?

- A public health nutrition program for Women, Infants and Children.
- A program of the US Department of Agriculture
- Operated by the Vermont Department of Health through State Office in Burlington and 12 Local Health Offices









Who can be a VT WIC participant?

- Must belong to a specific category:
 - Pregnant, breastfeeding, and postpartum women
 - Infants
 - Children up to the age of 5
- Vermont resident
- Meet income guidelines



What does WIC provide?

• Nutrition & health counseling and education





What does WIC provide?

- Nutrition & health counseling and education
- Breastfeeding
 support





What does WIC provide?

- Nutrition & health counseling and education
- Breastfeeding support
- Referrals to health care and other programs





What does WIC provide?

- Nutrition & health counseling and education
- Breastfeeding
 support
- Referrals to health care and other programs
- Healthy foods





2. What is the role of VT WIC grocers?





2. What is the role of VT WIC grocers?

VT WIC grocers must:

- Stock WIC-Approved foods and ensure the Minimum Inventory is always available. Families will shop all month.
- 2. Keep UPC data current. Download it daily.
- 3. Train staff to properly conduct transactions. Keep a training log.
- 4. Provide excellent customer service.
- 5. Report any problems to WIC.



Document training sessions

- All WIC Grocers must have trainings documented on the Vermont WIC Training Log
- Documentation must include:
 - Trainer name or title
 - Date of training
 - Subject of training (i.e. Annual Training, New Cashier Training, etc.)
 - Trainee signature and position/title



2. What is the role of VT WIC grocers?

WIC review

- WIC staff will review grocer training logs during announced or unannounced site visits.
- Please keep them readily available upon request.










Grocer Handbook

- For store managers, store owners, corporate office
- Summary / What's in the handbook



Download the PDF





Training Modules

- 1. Vermont WIC and Grocers: Overview
- 2. Know the WIC Foods
- 3. Provide Excellent Customer Service
- 4. Process Transaction... and Get Paid
- 5. Monitoring and Compliance
- 6. What's New with VT WIC





Live Training Card

- Requested from WIC Grocer Manager
- Specific Benefits
- Use for new cashier training with a Vermont WIC Foods Guide



Window Decal and Lane Sign


- For VT WIC-Approved
 grocers
- Shows WIC customers where their card is accepted
- Use sign at Customer Service and to specify specific checkout lanes





VT WIC Foods Guide

- For each checkout lane and customer service point
- Details all the Vermont WIC-Approved food products
- Includes sizes, packaging, brands, varieties, and any restrictions for each WIC food category
- Updated Biennial (effective October 1)





Cashier Tip Card

- Accompanies the WIC Foods Guide
- Includes general WIC transaction tips and common checkout issues.



Protect confidentiality.

Do not use "WIC" in your conversation. Say "card" instead.

Know the WIC card transaction. Understand the WIC checkout steps and process for your store's POS. Be sure to scan each item and never use the quantity key.

Know the foods allowed by WIC.

 Keep a copy of the Vermont WIC Foods guide at your register for reference.

• Use the WIC Shopper App (if allowed by your management) for a list of all WIC approved foods. The app also has a "Scan Barcode" feature.

Not all foods in the food guide are on a customer's benefit.

Run a "balance inquiry" for the shopper for a list of foods currently in their account.

If the card declines.

Note the error code. Wait about 20 seconds and then have the customer swipe the card again. Or manually enter the customer's





WICShopper App



- Free smartphone app
- Scan barcodes or key in UPC
- Check current balance
- Vermont WIC Foods guide
- Recipes



Shelf Tags

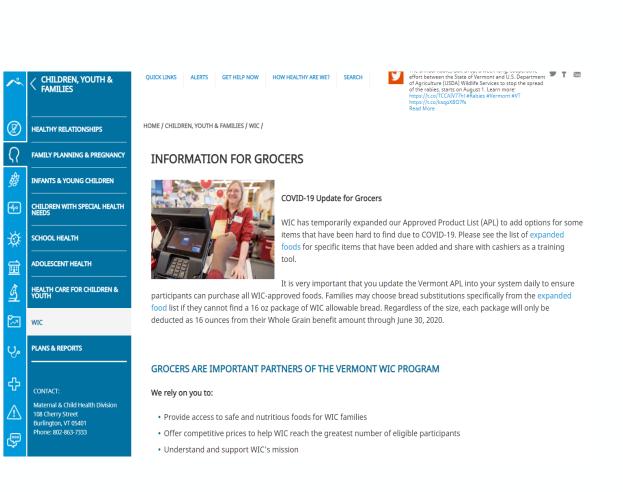
- For grocers without integrated WIC-Approved shelf tags
- Use to identify approved foods for WIC customers
- Also promotes healthy choices for non-WIC customers
- Move with products after store re-set





Information online

- Grocer Handbook
 - Program Overview
 - Grocer Requirements
 - Grocer & Cashier Training
 - EBT Technical Requirements
 - Minimum Inventory Standards
- Resources for Grocers
 - Approved Products List & UPC Database
 - Vermont WIC Food Guide
 - Cashier Tip Card
 - Training Modules
 - Shopping Videos for WIC Families



Visit <u>healthvermont.gov/wicgrocers</u>



4. Stay in touch with WIC





4. Stay in touch with WIC

WIC is here to help

- Email notices about change to POS or ECR system (Share your contact information with the WIC Grocer Manager)
- Updates on WIC EBT, Approved Product List, UPC database
- Quarterly Grocer Advisory
 meetings





Important contact information

- WIC Grocer Manager: Andrea Miller
 - 802-338-0298
 - Andrea.Miller@Vermont.gov
- WIC Participant Customer Service: 1-855-769-8890 (printed on the back of each WIC EBT card)
- Retailer EBT Customer Service Stand-Beside:
 1-855-769-8857
- Vermont WIC: 800-649-4357 or wic@vermont.gov
- healthvermont.gov/wicgrocers

