





Vermont COVID-19 Data Summary

Reflecting cases identified between March 5, 2020 – August 11, 2021

Date published: August 13, 2021. This summary will be updated every other Friday.



Common Terms and Data Sources

This document contains information about people who have tested positive for COVID-19 in Vermont. You will find data presented in a few different ways throughout this document:

- Count: the number of people who have tested positive for COVID-19 (overall or in a particular group)
- Rate: the number of people who have tested positive for COVID-19 in a particular group, divided by the total number of people in that group. Using rates allows for more direct comparisons between groups.
- Growth rate: a measure of the percent change in COVID-19 cases over time; this tells us how quickly or slowly the disease is spreading in Vermont
- Week: for the purposes of this document, "this week" is defined as August 4 through August 11.

For geographic information, please see the <u>COVID-19 Data Dashboard</u> or <u>Town Map</u>. For more information on data sources, please see our <u>Data Notes</u> document. For information on cases in schools, see <u>COVID-19 Cases in Vermont K-12 Learning Communities While Infectious</u>.

Please Note:

- On February 11, 2021 the denominators used to calculate rates by age and sex were updated from 2018 to 2019
 Vermont Department of Health estimates based on Census data. The corresponding change in rates in the February
 12, 2021 Weekly Summary is due to this change in methodology.
- On March 28, 2021 the outbreak definition changed. See slide 24 for more details.

Table of Contents

Click on a box below to jump to that section

Overview of COVID-19 in Vermont

Case Demographics

Clinical Course

Outbreaks

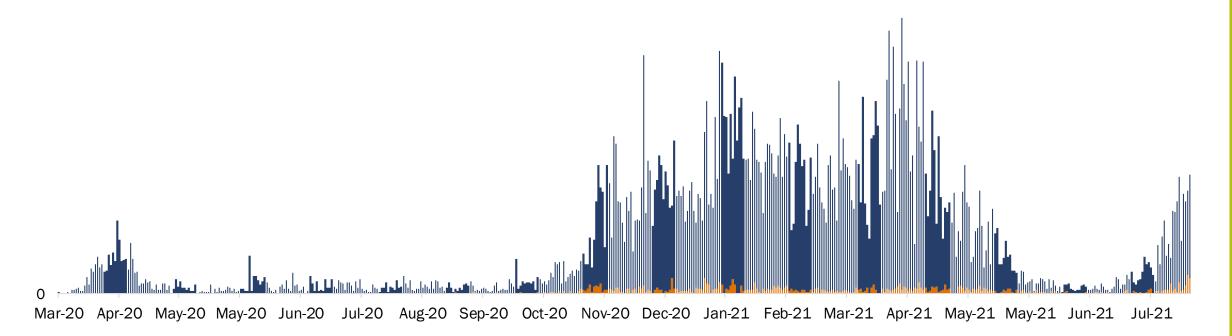
Vaccine Breakthrough

COVID-19 in Vermont

An overview of our number of cases and laboratory testing to date.

Total Number of Confirmed and Probable Cases in Vermont: 25,883





Percent Positive to Date Percent of positive COVID-19 tests may indicate how prevalent the disease is in the population. 2% The highest percent of positive tests 17,500 15 (15%) was on March 29, 2020. The increase in percent positive is a combination of increased number of people testing positive, as well as a change in how UVM is 14,000 reporting results due to their **Percent Positive This Week** network issues. (August 4 – August 11) 5 Percent Positive **Number of Tests** 3% 10,500 Testing volume increased greatly at the end of August in preparation for the return of college 7,000 students. 1,811,686 21,398 3,500 Tests Tests this Week to Date

Mar-21

*Not a stable estimate due to small numbers. There were 8 total tests and 1 was positive.

Mar-20

Vermont Department of Health

Jun-20

Sep-20

Dec-20

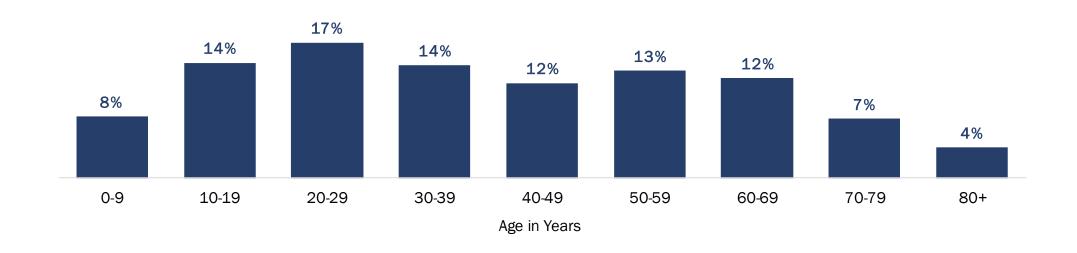
Date of Collection

The **number of people tested** reflects the number of individual people who have had confirmatory testing for COVID-19 in Vermont. Each person is only counted once. The **number of tests** reflects the number of specimens that have had confirmatory tests for COVID-19 in Vermont. This number may include multiple specimens for one person, the same person tested multiple times, etc. **Percent positive** is the number of laboratory confirmed COVID-19 specimens divided by the total number of specimens (updated 11/6/20). None of these numbers include serology or antigen testing.

Jun-21

COVID-19 in Vermont

The distribution of people tested for COVID-19 in Vermont varies by age group.



More females are tested than males for COVID-19.



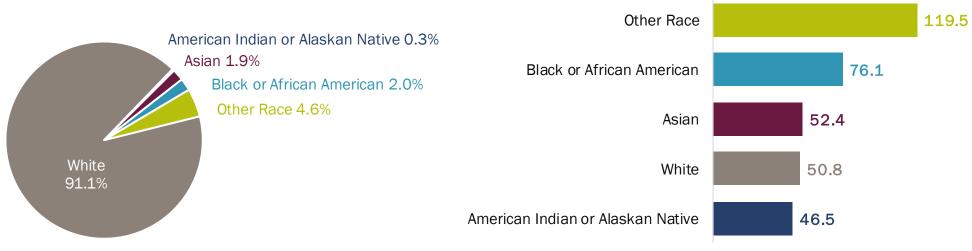
54% of people tested for COVID-19 are female.



46% of people tested for COVID-19 are male.

White Vermonters represent the majority of people tested in Vermont for COVID-19. Vermonters with other race have the highest rate of testing.

Rates per 100 Vermonters



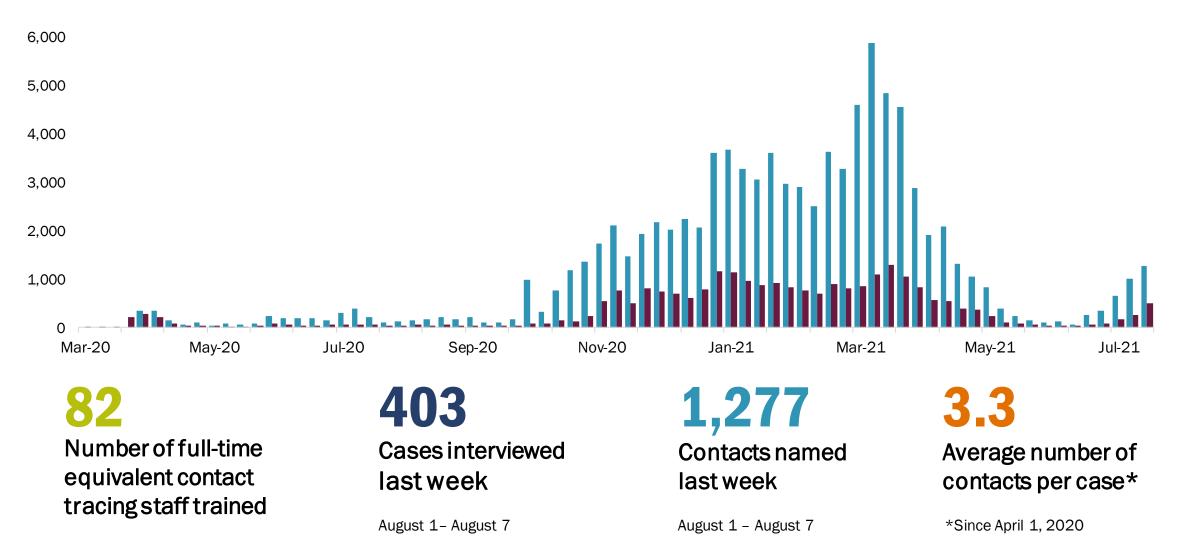
Non-Hispanic Vermonters represent the majority of people tested in Vermont for COVID-19. Hispanic Vermonters have the higher rate of testing.

Rates per 100 Vermonters



Other Race includes people who identify as two or more races, or a race other than white, Asian, African American or Black, and American Indian or Alaskan Native. Race is unknown in 23% of people tested (n = 95,457) and ethnicity is unknown in 35% of people tested (n = 147,004).

Contact tracers speak with both cases and their close contacts each week.



The number of confirmed cases may not match the number of cases interviewed. There is not always clean overlap between the week in which a case is confirmed and in which that case is interviewed (i.e., a case confirmed on Saturday afternoon may not be interviewed until Sunday morning). Some cases (long term care facility residents, for example) are not managed by the contact tracing team and are not "eligible" for interview. On 2/11/2021, the methodology for determining contact metrics was updated.

COVID-19 in Vermont

In the last two weeks (from July 25 to August 7):









59%Of cases were interviewed within 24 hours

62%
Of cases
provided
their close
contacts

49%
Of contacts were tested within 14 days of exposure

15%
Of contacts became a case

Case Demographics

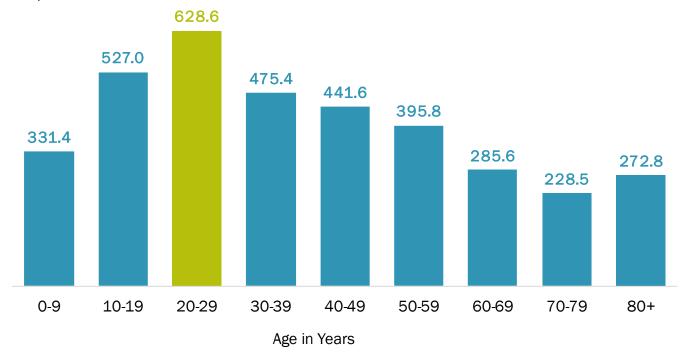
Who has been impacted by COVID-19 in Vermont?

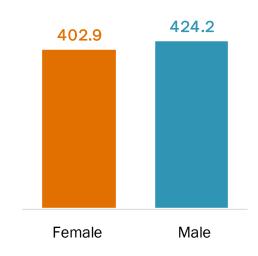
Case Demographics

Rates of COVID-19 are highest among Vermonters 20-29 years old.

Rate per 10,000 Vermonters

Rate per 10,000 Vermonters



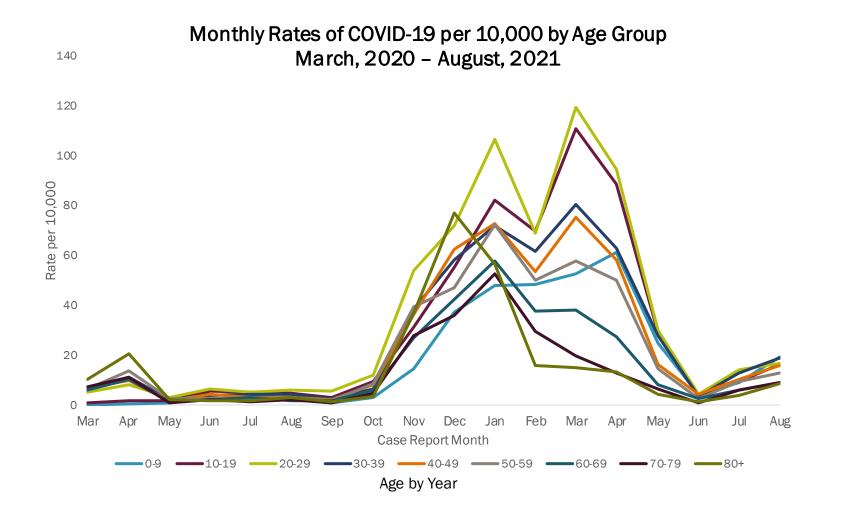


Females and males have similar rates of COVID-19.



8% of Vermonters with COVID-19 have a disability*.

*The Health Department has complete data about disabilities for 5,912 people with COVID-19. The disability data gathered includes information about people with neurologic, neurodevelopmental, and intellectual disabilities, as well as physical, vision, and hearing impairments.




Rate per 10,000 of COVID-19 Cases by Age Group (August 1 – August 11)

Age Group	Rate per 10,000
0-9	19.12
10-19	16.29
20-29	16.43
30-39	18.78
40-49	15.65
50-59	12.80
60-69	9.02
70-79	8.70
80+	8.25

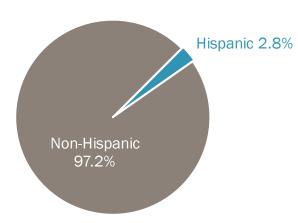
White Vermonters represent the majority of COVID-19 cases. African American Vermonters have the highest rate.

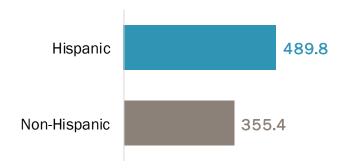
Rate per 10,000 Vermonters



Non-Hispanic Vermonters represent the majority of COVID-19 cases. Hispanic Vermonters have the higher rate.

Rate per 10,000 Vermonters

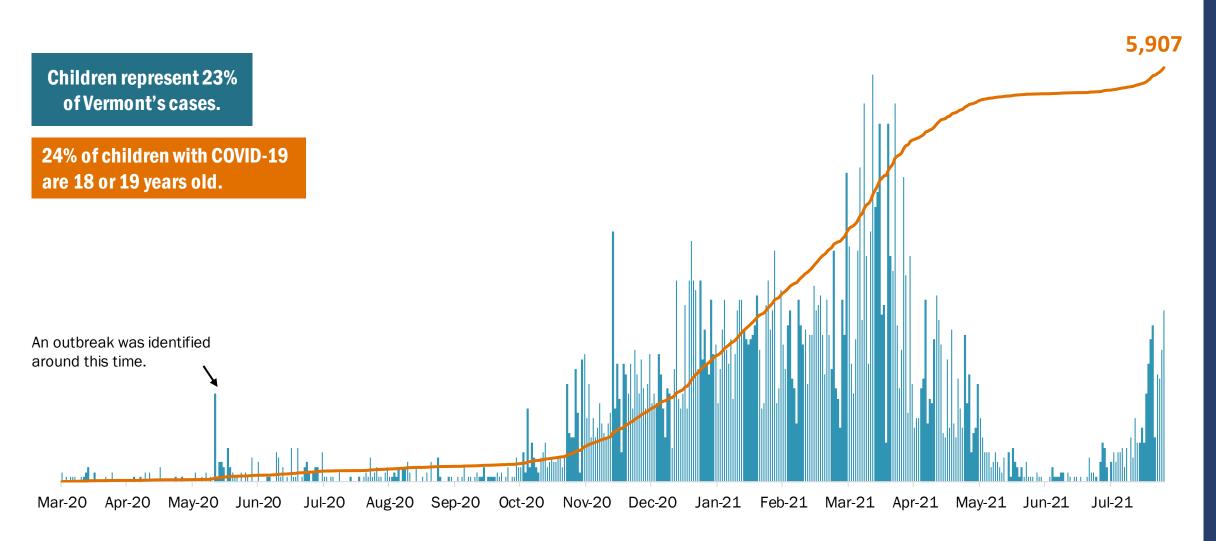




Other Race includes people who identify as two or more races, or a race other than white, Asian, African American or Black, and American Indian or Alaskan Native.

Race is unknown in 9% of cases (n = 2,337) and ethnicity is unknown in 14% of cases (n = 3,537). On 3/12/2021, the pie chart methodology for percentage of race and ethnicity among cases was updated.

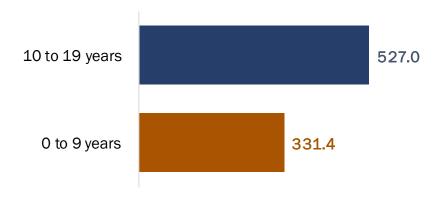
New and Cumulative Cases of Vermont Children (Age 19 and Younger) with COVID-19



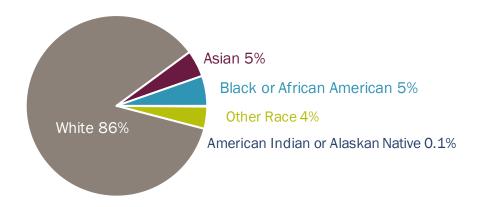
Case Demographics

Older children have a higher rate of COVID-19 compared to younger children.

Rate per 10,000 Vermonters 0-19 years old

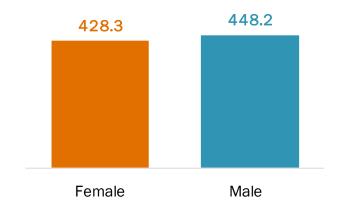


Among children with COVID-19, Black, Indigenous and people of color represent 15% of cases.



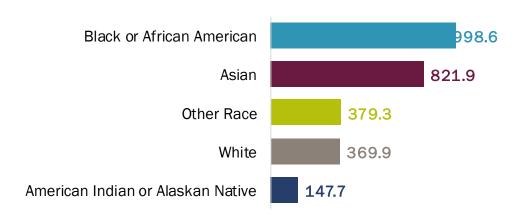
Female and male children have similar rates of COVID-19.

Rate per 10,000 Vermonters 0 to 19 years old



Among children with COVID-19, Black or African Americans have the highest rate.

Rate per 10,000 Vermonters 0 to 19 years



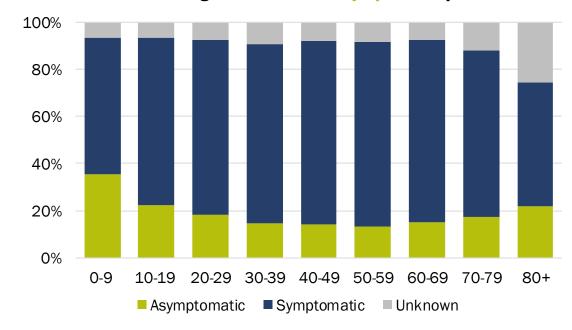
Sign or Symptom	Percent of Children with Symptom
Runny Nose	56%
Cough	48%
Headache	46%
Fatigue	43%
Sore Throat	39%
Muscle Pain	26%
Loss of Smell/Taste	25%
Fever	20%

5 days

Average illness duration among children

Among Vermont's children with COVID-19, there are currently no reported cases of multi-system inflammatory syndrome or deaths, and 10 hospitalizations.

The percent of COVID-19 cases with no symptoms is higher among children. More than one quarter (27%) of cases among children had no symptoms reported.

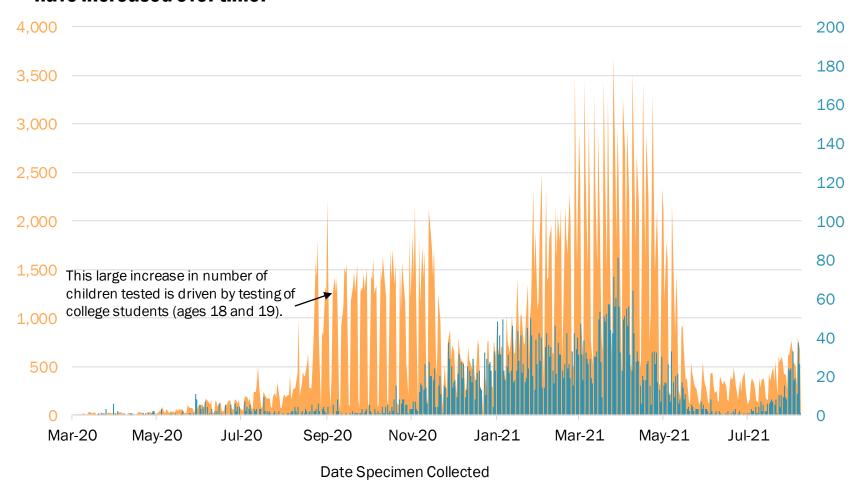


68% of children with COVID-19 had known contact with somebody else who had COVID-19.

21% of children with COVID-19 were part of an outbreak.

Case Demographics

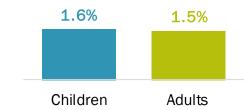
The number of tests among children for COVID-19 and the number of positive tests have increased over time.



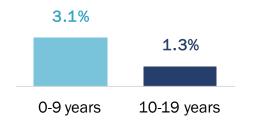
Total tests represents the total number of tests among children (specimen level).

There have been 377,371 COVID-19 tests completed among children.

Percent of tests positive among children is similar to adults.



Percent of tests positive among younger children is greater than older children, however many more older children have been tested.



Clinical Course

What symptoms have Vermonters experienced? How many have been hospitalized? How many have died?

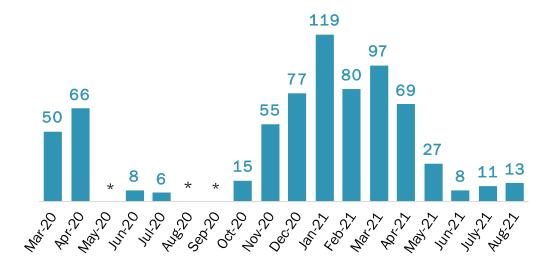
8 daysAverage illness duration

73%Cases with symptoms

Sign or Symptom	Percent of Symptomatic Cases
Cough	61%
Fatigue	59%
Runny Nose	57%
Headache	56%
Muscle Pain	46%
Sore Throat	38%
Loss of Smell/Taste	38%
Felt Feverish	35%

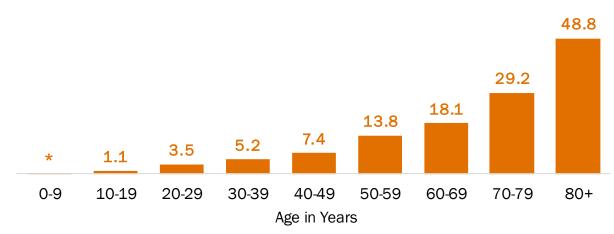
Clinical Course

Number of Hospitalizations Over Time



Vermonters 80 years and older are more likely to be hospitalized for COVID-19.

Rate per 10,000 Vermonters

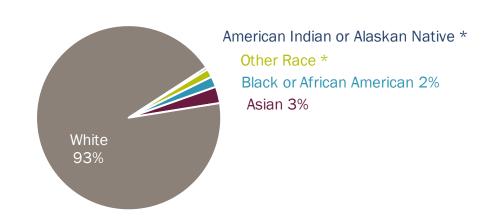


White Vermonters represent a majority of hospitalized COVID-19 cases.

7%Of those hospitalized were on a ventilator

25%
Of those hospitalized were in the ICU

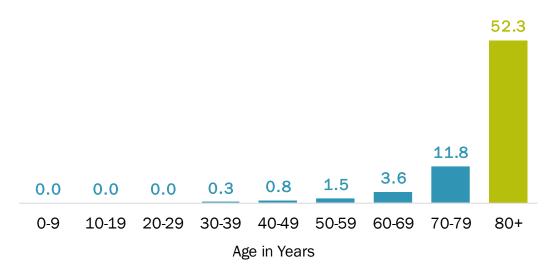
7 daysAverage hospital stay
(range: 0-78 days)



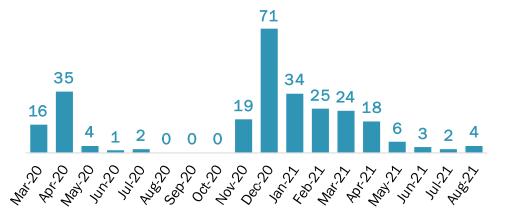
Please note 17 hospitalized persons are missing race information. The cumulative number of people hospitalized decreased by 17 on July 14, 2021 due to new information gathered as part of routine data cleaning. *Values suppressed due to small numbers.

Vermonters 80 years and older have higher rates of COVID-19 death than other age groups.

Rate per 10,000 Vermonters

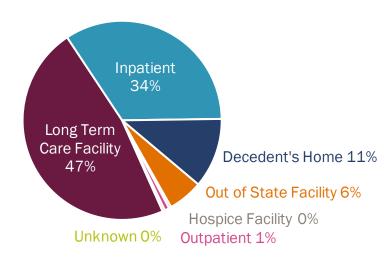


Number of Deaths Over Time



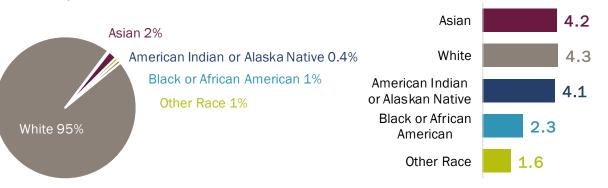
Note: On April 9, 2021 the methodology for generating this graph changed. It now shows number of deaths by the month in which the person died, not the month in which their case of COVID-19 was reported to the Health Department.

Most COVID-19 deaths occurred in a long-term care facility or an inpatient hospital setting.



White Vermonters represent a majority of COVID-19 deaths. Death rates by race are similar.

Rate per 10,000 Vermonters



Note: One death is missing race information. One death has been identified as Hispanic or Latino.

Death rates by race are not statistically different.

22

Outbreaks

How is COVID-19 impacting group settings?

Outbreaks can occur in many types of places. Here is what outbreak means in these places:

	Outbreak Setting Control of the Cont		
	Healthcare and Supportive Residential	Education	Businesses/Workplaces
Outbreak Definition	Three or more patients/clients/residents or staff members with COVID-19 and known connections to each other in the facility setting.	Three or more COVID-19 cases among children/ students or teachers/staff with known connections in the educational setting, and the cases: • have an illness start or a positive test collection date within 14 days, and • do not live together or have close contact with each other in another setting, and • there is no other more likely source of exposure.	 Three or more COVID-19 cases among employees or customers at the same business, and the cases: had contact with each other in the business, and have an illness start or positive test collection date within 14 days, and do not live together or have close contact with each other in another setting, and there is no other more likely source of exposure.
Outbreak Resolved When	No new COVID-19 positive tests occur after 28 days from the last positive test or illness start date (whichever is later).	When no new confirmed or positive cases are identified after 28 days (two incubation periods) from the last known facility exposure from a case, or if unknown, the last case's specimen collection or illness onset date (whichever is later).	When no new confirmed or probable cases are identified after 28 days (two incubation periods) from the last known business exposure from a case, or if unknown, the last case's specimen collection date or illness onset date (whichever is later).
Examples of Where Definition is Used	Inpatient and outpatient healthcare settings (including long-term care facilities), correctional facilities, and homeless shelters.	K-12 schools, colleges/universities, and childcare.	All workplaces not elsewhere classified (e.g. restaurants, grocery stores, ski resorts, manufacturing, construction, etc.).

Outbreak definitions changed on 3/28/2021, see page 02 for more details.

Outbreaks can occur in many types of places. Here is what outbreak means in these places:

	Outbreak Setting		
	Social Gatherings/Events	Senior Independent Living and Income-Restricted Multifamily Housing	
Outbreak Definition	Three or more COVID-19 cases involving more than one family or household where the cases: • have an illness start date or positive test collection date within 14 days, and • are linked through contact or location, and • are not linked to another outbreak, and • attended a social event/gathering, and • there is no other more likely source of exposure.	Three or more COVID-19 cases involving different households or staff where the cases: • have an illness start date or positive test collection date within 14 days, and • live, work, or provide services at the same multifamily housing facility, and • had contact with each other at the facility, and • there is no other more likely source of exposure. OR Three or more COVID-19 cases involving different households or staff where the cases: • have an illness start date or positive test collection date within 14 days, and • live, work, or provide services at the same multifamily housing facility, and • there is no other more likely source of exposure.	
Outbreak Resolved When	When No new confirmed or probable COVID-19 cases after 28 days (two incubation periods) have passed since the most recent case's specimen collection date or illness onset date (whichever is later).		
Examples of Where Definition is Used	Parties, meetings, celebrations, recreational sports, fitness classes, etc.	Senior independent living facilities and other high risk community independent living settings (not meant for general community multifamily independent living settings).	



21% of people testing positive for COVID-19 are associated with an outbreak.



Schools & Child Care

Outbreaks

19 Active 510 Resolved*

19 Primary 0 Secondary

*See previous page for definitions of resolved outbreaks.

Congregate Care & Living

Acute & Outpatient Healthcare

95 cases



876 cases among residents



439 cases among facility staff

1,765 cases among children & staff



1,181 cases among employees

Workplaces/Businesses



Community

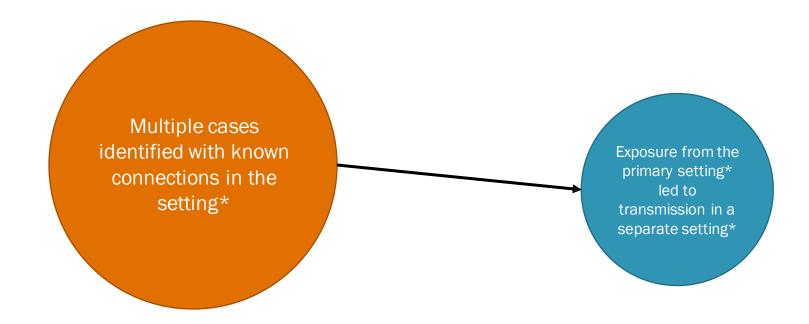


Some cases may be counted in more than one outbreak. The unique case count is the cumulative outbreak count, where all cases are counted only once.

Cases

36 primary outbreaks have led to **61** secondary outbreaks.

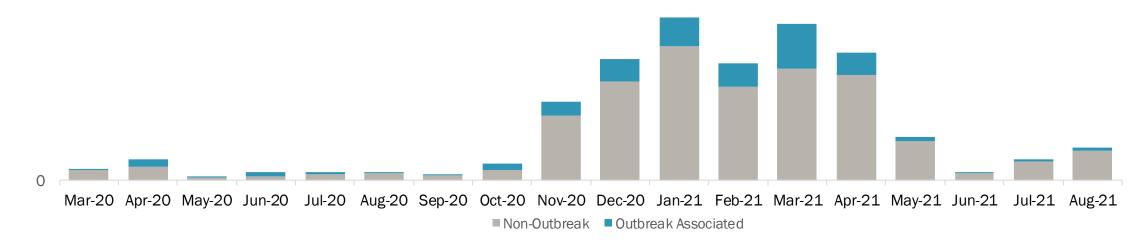
Secondary outbreaks are when multiple cases occur in a new setting as a result of spread from the primary outbreak. Transmission is largely, but not exclusively, happening among people interacting in small groups of people they trust in settings such as private parties, recreational sports, workplaces, and schools.



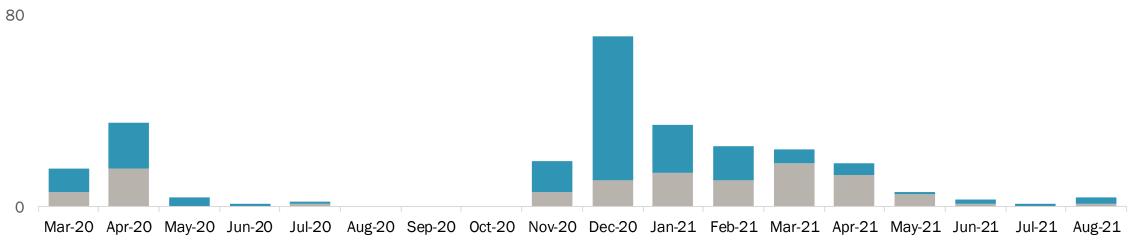
^{*}See outbreak definitions on page 24-25 for setting descriptions.

Vermont COVID-19 Cases Associated with an Outbreak Over Time

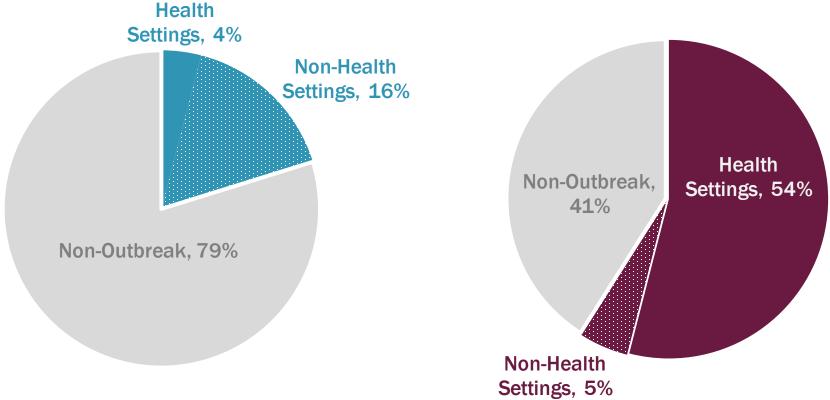
6000



Vermont COVID-19 Deaths Associated with an Outbreak Over Time



While only 21% of all people testing positive for COVID-19 are associated with an outbreak, 59% of COVID-19-related deaths occur in outbreak settings.



Values in these charts are rounded to the nearest whole number and therefore may not always add to 100% due to error introduced in rounding.

Note: Examples of a health setting include long term care or assisted living facilities, therapeutic treatment centers, and behavioral health institutions. Examples of a non-health setting include correctional facilities, senior housing communities, businesses, and homeless shelters. Vermont has not experienced an outbreak in all health and non-health settings.

Outbreaks

Similar percentages of females and males with COVID-19 are associated with outbreaks

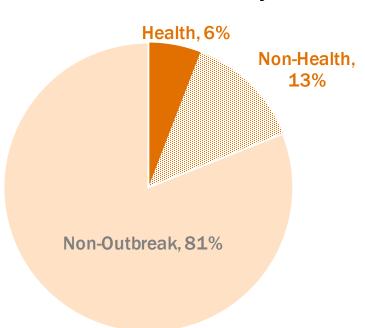


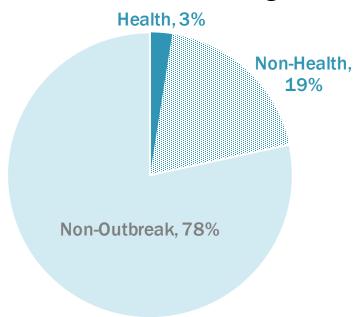
19% of females with COVID-19 are associated with an outbreak.



22% of males with COVID-19 are associated with an outbreak.

Females with COVID-19 are more likely to be associated with outbreaks in health settings than males.





Values in these charts are rounded to the nearest whole number and therefore may not always add to 100%.

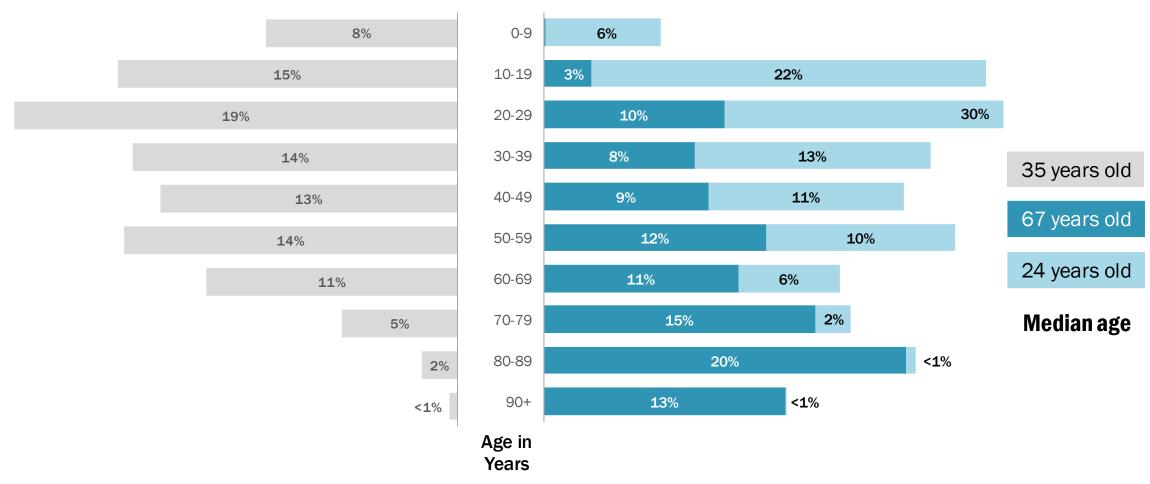
Percentages by outbreak type are rounded to the whole number, but combined totals consider the full percentages.

Note: Examples of a health setting include long-term care or assisted living facilities, therapeutic treatment centers, and behavioral health institutions. Examples of a non-health setting include correctional facilities, senior housing communities, businesses, and homeless shelters.

Percent of People Testing Positive for COVID-19 by Outbreak Status and Age

- Not associated with an outbreak

 Associated with an outbreak health setting
- Associated with an outbreak in a non-health setting



Note: Examples of a health setting include long-term care or assisted living facilities, therapeutic treatment centers, and behavioral health institutions. Examples of a non-health setting include correctional facilities, senior housing communities, businesses, and homeless shelters.

Vaccine Breakthrough Cases

This section is on fully-vaccinated Vermonters who got infected with COVID-19.

What does vaccine breakthrough mean?

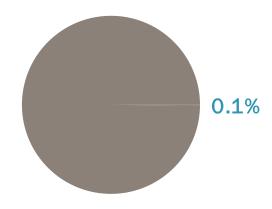
- Vaccine breakthrough happens when a fully-vaccinated person gets infected with COVID-19.
- Fully-vaccinated means 14 days have passed after a person receives their second dose of the Pfizer or Moderna vaccine, or single dose of the one dose Johnson & Johnson vaccine.
- COVID-19 vaccines prevent most people from getting seriously ill from COVID-19. However, the
 vaccines are not 100% effective. This means a very small number of fully-vaccinated people will still
 get sick with COVID-19.

Vaccine breakthrough happens with any vaccine including measles, mumps, flu and others.

Vaccines prevent the vast majority of severe hospitalizations and deaths. A small number of fully vaccinated people will still get COVID-19.

When a fully vaccinated person gets infected with COVID-19, that's called vaccine breakthrough. Vaccine breakthrough happens with any vaccine including measles, mumps, flu and others.

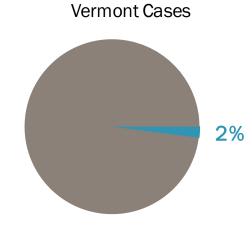
Fully vaccinated Vermonters

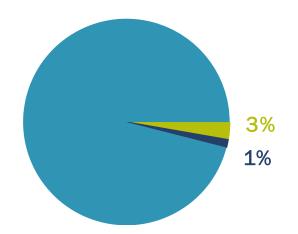


About 431,519 people have been fully vaccinated in Vermont.

The breakthrough cases represent a small portion, about 0.1%, of the fully vaccinated population.

Since January 2021, 2% of cases among Vermont residents have been fully vaccinated.



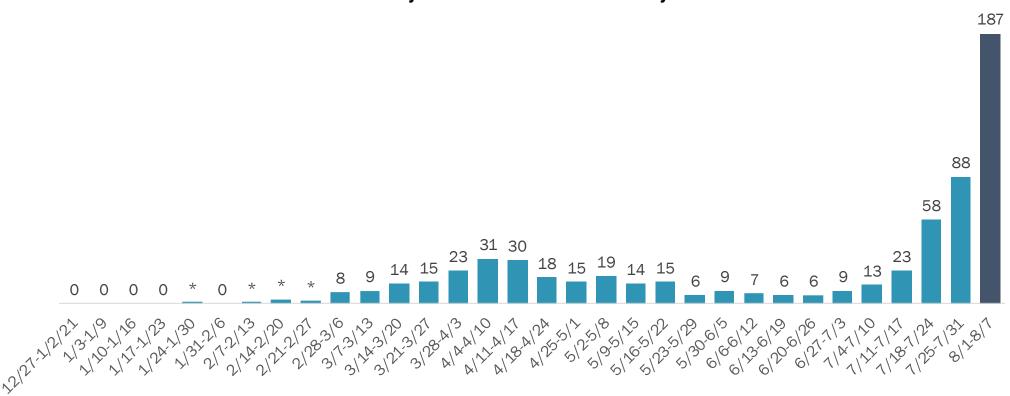


There have been 18 hospitalizations and 8 deaths among the 630 cases of vaccine breakthrough.

Source: Vermont Department of Health, 2020-2021.

Cases COVID-19 Among Fully Vaccinated Vermont Residents Since January 2021





*When the numbers are below 6, the number is not shown to protect people's health privacy.

Source: Vermont Department of Health, 2020-2021.



Learn more about COVID-19 in Vermont:

Web: www.healthvermont.gov/COVID-19

Email: AHS.VDHPublicCommunication@vermont.gov

See more data: Weekly Data Summaries