

## Report Timeframe: October 16 to October 22, 2022

Statewide community levels: Medium. For this seven-day reporting period, the rate of new COVID-19 cases per 100,000 Vermonters is below 200. New COVID-19 admissions are above 10 per 100,000 Vermonters per day, and the percent of staffed hospital beds occupied by COVID-19 is below 10%.

- New COVID-19 cases, last 7 days: 95.35 per 100k
  - Weekly case count: 595 (decrease from previous week)
- New hospital admissions of patients with COVID-19, last 7 days; 12,18 per 100K • 76 total new admissions with COVID-19 (increase from previous week)
- Percent of staffed inpatient beds occupied by patients with COVID-19 (7-day average): 5.86% (increase from previous week)

Vermont Department of Health recommendations: Protect Yourself & Others

CDC recommendations: COVID-19 by County | CDC

## **Hospitalizations Over Time**

#### **Daily Hospitalizations With COVID-19 Diagnosis Seven-Day Rolling Average**



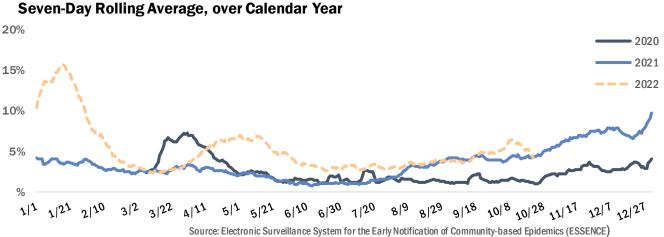
Source: U.S. Department of Health and Human Services Unified Hospital Data

The seven-day rolling average of hospital patients admitted with a laboratory-confirmed COVID-19 infection is over ten, after several months of fluctuation between three and just under eight. The number is the daily average of the previous seven days; for example, the value for May 28 is the daily average for the days of May 21 through May 27.

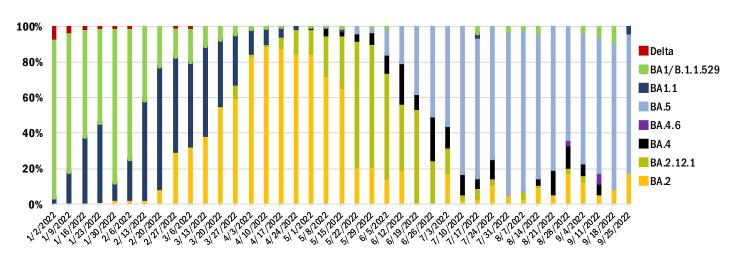
## **Syndromic Surveillance**

Vermont is using the Electronic Surveillance System for the Early Notification of Community-based Epidemics (ESSENCE), which provides all individual emergency department visits from participating emergency departments<sup>1</sup>, to identify Emergency Department visits for COVID-Like Illness (CLI).

During this reporting period the proportion of emergency visits in participating emergency departments included COVID-like illness has decreased to a rate closer to that of the dates in 2021.



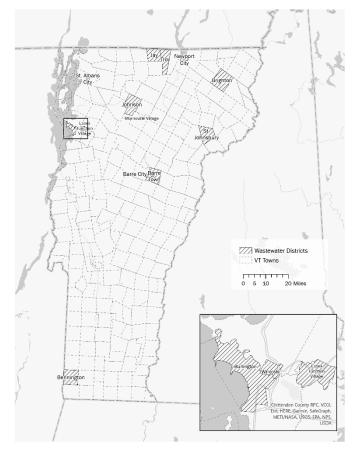
#### Percent of Emergency Visits with COVID-Like Illness Seven-Day Rolling Average, over Calendar Year



#### **Proportion of sequenced variants**

BA.5 predominates among sampled sequences in Vermont, comprising 70 of the 91 samples collected since September that have been processed. (Note: Five of these samples, collected the week of 10/5, are not yet included here.) (Sources: Broad; Aegis; Helix; LabCorp; Quest; Health Department Whole Genome Sequencing program)

<sup>&</sup>lt;sup>1</sup> All Vermont hospitals and two urgent care clinics are included in ESSENCE.



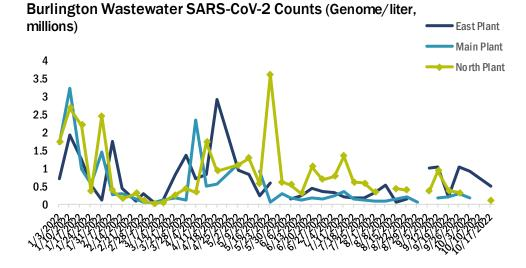
#### **Wastewater Monitoring**

Several Vermont wastewater districts have begun participating with the National Wastewater Surveillance System (NWSS).

N WSS Site	15-day % change
Barre	*
Bennington	Decrease between 10%-99%
Brighton	Decrease between 10%-99%
Essex Junction	Decrease between 10%-99%
Johnson	*
Morrisville	*
Newport City	*
St. Albans City	Decrease between 10%-99%
St. Johnsbury	Decrease between 10%-99%
Troy / Jay WWTP	Increase between 10%-99%
Winooski	Increase between 1%-9%

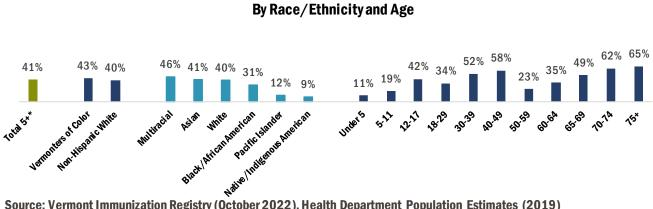
\*Trend data will be reported when available

In addition to Vermont's NWSS sites, the City of Burlington has been collecting samples in collaboration with the Health Department and research partners at the University of Vermont and at Dartmouth-Hitchcock Medical Center. Burlington has been collecting data since August 2020, and reports on the 24-hour viral concentration (as genomes per liter) of SARS-CoV-2 ribonucleic acid (RNA) collected at the city's three wastewater plants.



Both the East and North plants had decreased SARS-CoV-2 counts as of the October 17 sampling period. There was no data available for the Main plant. (Source: <u>City of Burlington:</u> <u>burlingtonvt.gov</u>)

## **Vaccination Rates**



Vermonters Age 5+ Up to Date\* on COVID-19 Vaccination

Source: Vermont Immunization Registry (October 2022), Health Department Population Estimates (2019)

Note: Race/ethnicity information is missing for 4% of vaccinated individuals. Population denominators are from 2019 population estimates so percentages shown are an estimate which may vary from the true proportion in the population, particularly for smaller groups.

\*The Health Department updated its definition of up to date to align with the CDC: people who have received all recommended doses of vaccine they are eligible for. Up to date numbers now reflect Vermonters age fifty and older who have received a second booster and those age five to eleven who have received a booster

<u>COVID-19 vaccination rates</u> for Vermonters who identify as Pacific Islanders or Native American, Indigenous, or First Nation have been substantially lower than rates for other Vermonters. In addition, the number of people in the Vermont Immunization Registry who identify as Pacific Islanders or Native American, Indigenous, or First Nation are much lower than our Vermont Department of Health population estimates. These findings could be due to one or more of the following:

- 1) Pacific Islanders and Native/Indigenous Americans are less likely to report their race.
- 2) Pacific Islanders and Native/Indigenous Americans are receiving fewer vaccinations.
- 3) Health Department population estimates are overestimating the true population.
- 4) Race and ethnicity are collected by providers in a way that does not align with how people identify.

# Identified Cases



Vermont Weekly Case Counts/Rates

Note: Case counts and rates are calculated by confirmed and probable cases reported to the Health Department.

To calculate rates, counts are divided by 2019 Vermont population estimates for respective category and expressed per 100,000 in each category.

Due to a high number of cases missing race/ethnicity data, rates are not provided for race/ethnicity categories.

#### **COVID-19 Outbreaks Reported October 18 to October 24**

For purposes of this report, an outbreak is defined as three or more epidemiologically linked cases of COVID-19, where at least one such case has been laboratory or otherwise clinically confirmed as COVID-19.

Facility type	New Outbreaks Reported 10/18-10/24
Long-term Care (LTC)	4
Non-LTC Healthcare	2
Correctional Facility	-
School/childcare	5
Other	2

County	New Outbreaks Reported 10/18 - 10/24
Addison	1
Bennington	-
Caledonia	2
Chittenden	3
Essex	-
Franklin	-
Grand Isle	-
Lamoille	-
Orange	-
Orleans	-
Rutland	2
Washington	2
Windham	2
Windsor	1

For more information about this report, please contact john.davy@vermont.gov