

Report Timeframe: August 7 – August 13, 2022

Statewide community levels: Low. The rate of new COVID-19 cases per 100,000 Vermonters is below 200. New COVID-19 admissions are below 10 per 100,000 Vermonters per day, and the percent of staffed hospital beds occupied by COVID-19 is below 10%.

- New COVID-19 cases, last 7 days: 72.28 per 100k
 - Weekly case count: 451 (decrease from previous week)
- New hospital admissions of patients with COVID-19, last 7 days: 8.01 per 100K
 - o 50 total new admissions with COVID-19 (increase from previous week)
- Percent of staffed inpatient beds occupied by patients with COVID-19 (7-day average): 2.45% (increase from previous week)

Vermont Department of Health recommendations: Protect Yourself & Others

CDC recommendations: COVID-19 by County | CDC

Hospitalizations Over Time

Daily Hospitalizations With COVID-19 Diagnosis Seven-Day Rolling Average



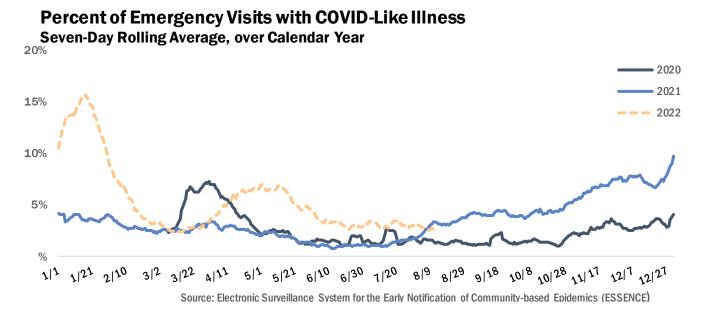
Source. 0.5. Department of nearth and numari Services Onlined Hospital Data

The seven-day rolling average of hospital patients admitted with a laboratory-confirmed COVID-19 infection peaked in January 2022 and increased again throughout April and into early May. After several weeks of decline, the number of daily COVID-19-positive admissions has varied between three and seven since early June. This number is the daily average of the previous seven days; for example, the value for May 28 is the daily average for the days of May 21 through May 27.

Syndromic Surveillance

Vermont is using the Electronic Surveillance System for the Early Notification of Community-based Epidemics (ESSENCE), which provides all individual emergency department visits from participating emergency departments¹ to identify Emergency Department visits for COVID-Like Illness (CLI).

During this reporting period under 3% of emergency visits in participating emergency departments included COVID-like illness. This is slightly lower than the same period in 2021.

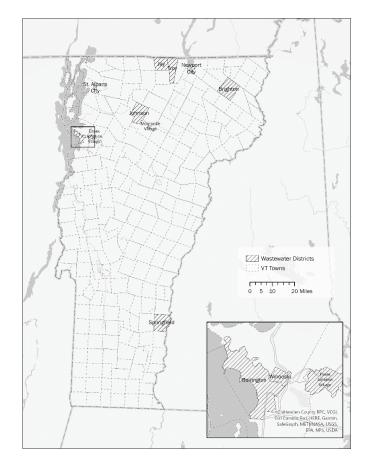


Proportion of sequenced variants

Vermont-specific variant data are not available for this week's report.

National and regional (Vermont is within Region 1) variant data: <u>https://covid.cdc.gov/covid-data-tracker/#variant-proportions</u>

¹ All Vermont hospitals and two urgent care clinics are included in ESSENCE.



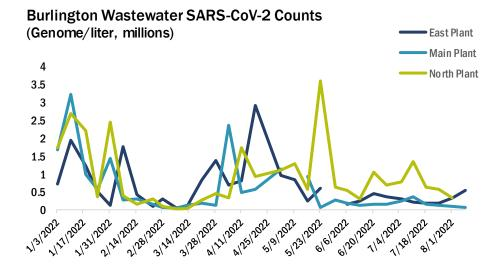
Wastewater Monitoring

Several Vermont wastewater districts have recently begun participating with the National Wastewater Surveillance System (NWSS).

NWSS Site	15-day % change
Bennington	Decrease between 10%-99%
Brighton	Increase between 100%-999%
Essex Junction	Decrease between 10%-99%
Johnson	Increase of 1000%+
Morrisville	Increase between 10%-99%
Newport City	*
St. Albans City	Increase between 10%-99%
St. Johnsbury	*
Troy / Jay WWTP	Decrease between 10%-99%
Winooski	Increase between 100%-999%

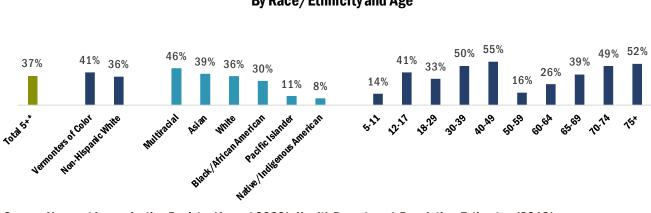
*Trend data will be reported when available

In addition to Vermont's NWSS sites, the City of Burlington has been collecting samples in collaboration with the Health Department and research partners at the University of Vermont and at Dartmouth-Hitchcock Medical Center. Burlington has been collecting data since August 2020, and reports on the 24-hour viral concentration (as genomes per liter) of SARS-CoV-2 ribonucleic acid (RNA) collected at the city's three wastewater plants.



Burlington wastewater SARS-CoV-2 counts were not available for North plant during this period. There was a slight decrease at the Main plant, and an increase at the East plant. (Source: <u>City of</u> <u>Burlington:</u> <u>burlingtonvt.gov</u>)

Vaccination Rates



Vermonters Age 5+ Up to Date* on COVID-19 Vaccination By Race/Ethnicity and Age

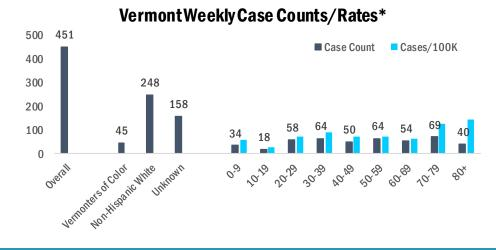
Source: Vermont Immunization Registry (August 2022), Health Department Population Estimates (2019)

Note: Race/ethnicity information is missing for 4% of vaccinated individuals. Population denominators are from 2019 population estimates so percentages shown are an estimate which may vary from the true proportion in the population, particularly for smaller groups.

*The Health Department updated its definition of *up to date* to align with the CDC: people who have received all recommended doses of vaccine they are eligible for. *Up to date* numbers now reflect Vermonters age fifty and older who have received a second booster and those age five to eleven who have received a booster

<u>COVID-19 vaccination rates</u> for Vermonters who identify as Pacific Islanders or Native American, Indigenous, or First Nation have been substantially lower than rates for other Vermonters. In addition, the number of people in the Vermont Immunization Registry who identify as Pacific Islanders or Native American, Indigenous, or First Nation are much lower than our Vermont Department of Health population estimates. These findings could be due to one or more of the following:

- 1) Pacific Islanders and Native/Indigenous Americans are less likely to report their race.
- 2) Pacific Islanders and Native/Indigenous Americans are receiving fewer vaccinations.
- 3) Health Department population estimates are overestimating the true population.
- 4) Race and ethnicity are collected by providers in a way that does not align with how people identify.



Identified Cases

Note: Case counts and rates are calculated by *confirmed* and *probable* cases reported to the Health Department.

To calculate rates, counts are divided by 2019 Vermont population estimates for respective category and expressed per 100,000 in each category.

Due to high number of cases missing race/ethnicity data, rates are not provided for race/ethnicity categories.

Reported and Confirmed Outbreaks, Active as of August 15, 2022

For purposes of this report, an outbreak is defined as three or more epidemiologically linked cases of COVID-19, where at least one such case has been laboratory or otherwise clinically confirmed as COVID-19.

Facility type	Reported outbreaks active on 8/15
Long-term Care (LTC)	9
Non-LTC Healthcare	-
Correctional Facility	3
School/childcare	-
Other	-

County	Reported outbreaks active on 8/15
Addison	1
Bennington	2
Caledonia	1
Chittenden	2
Essex	-
Franklin	3
Grand Isle	-
Lamoille	-
Orange	-
Orleans	-
Rutland	-
Washington	1
Windham	-
Windsor	2

For more information about this report, please contact john.davy@vermont.gov