Vermont Cannabis Use Highlights

Alcohol & Drug Abuse Programs

April 2022

Vermont rates of cannabis use in the past month among people aged 12+ were highest in the country—at nearly twice the national rate. Adult cannabis use has increased in Vermont since 2013² and use among high school students increased significantly from 2017 to 2019.



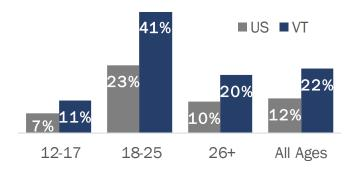
Vermont vs. US Cannabis Use



Use Before & During Pregnancy

The percent of **Vermonters** who used cannabis in the past month was higher than the **US average**, for all age groups. 2019/2020¹

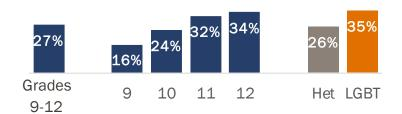
Cannabis use in Vermont in the month before and during pregnancy has increased.⁴





High School Cannabis Use

Past 30-day cannabis use among high school students increased by grade. LGBT students were more likely to use than heterosexual students. 2019³



Among high school students who use cannabis, vaping as the primary method of use increased more than eight times.³

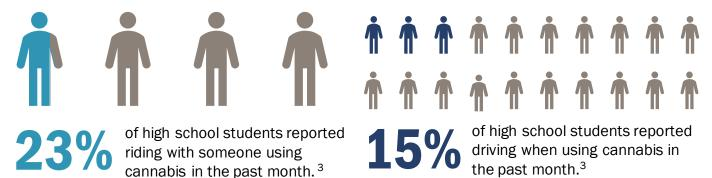


Vermont Cannabis Use Highlights



Harm and Risk Behaviors

In 2019, only 23% of high school students thought people their age greatly risked harming themselves, physically or in other ways, if they smoked cannabis regularly. ³



These rates are higher than driving after drinking alcohol or riding in a car with a driver who was drinking alcohol.³ Among the 20% of adults who reported past month cannabis use in 2019, 26% said they drove in the three hours after use.² As of December 2021, there were 16 fatal motor vehicle crashes associated with an operator with confirmed active cannabis use in 2021.⁵



Treatment

The number of Medicaid recipients with at least one claim with a primary cannabis use diagnosis has been decreasing over time.⁶



Note: Some of the data sources referenced in this data brief use the term "marijuana" to refer to cannabis. We have used "cannabis" in this data brief to reflect updated terminology.

For more information: Chelsea Carman, chelsea.carman@vermont.gov

References

- Data from the 2019/2020 National Survey on Drug Use and Health: samhsa.gov/data/report/2019-2020-nsduh-state-prevalence-estimates
- Data from the 2020 Behavioral Risk Factor Surveillance System (2020 Summary Report not yet posted): <u>healthvermont.gov/BRFSS</u>
- Data from the 2019 Youth Risk Behavior Survey for Vermont: <u>healthvermont.gov/YRBS2019-HS</u>
- Data from the 2020 Pregnancy Risk Assessment Monitoring System: <u>healthvermont.gov/PRAMS</u>
- Data from Motor Vehicle Crash Facts accessed on 1/7/2022: shso.vermont.gov/sites/ghsp/files/documen ts/Fatal%20Crashes%20December%2014,% 202021_December%2020,%202021.pdf "Active Cannabis - Delta-9 THC Confirmed is counted in the number of operators that had drugs only or alcohol & drugs."
- 6. Vermont Medicaid claims, 2017-2020.