

June 21, 2023

Report Timeframe: June 11 to June 17, 2023

Statewide hospitalization levels: Low. New COVID-19 admissions are below 10 per 100,000 Vermonters per day.

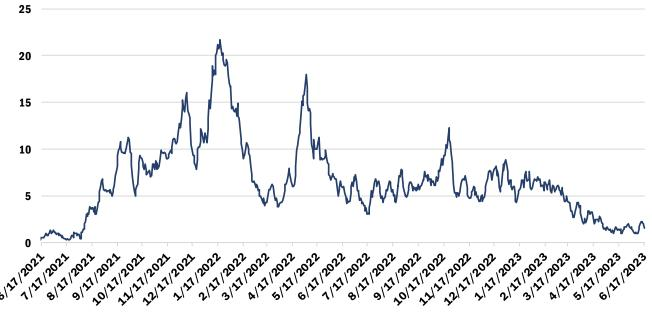
New hospital admissions of patients with COVID-19, last 7 days: 1.76 per 100K
11 total new admissions with COVID-19

The number of reportable COVID-19 cases is still available in this report, below. Laboratoryconfirmed and diagnosed COVID-19 cases and COVID-19 outbreaks must still be reported to the Vermont Department of Health

Vermont Department of Health recommendations: Preventing COVID-19 (healthvermont.gov)

Hospitalizations Over Time

Daily Hospitalizations With COVID-19 Diagnosis Seven-Day Rolling Average



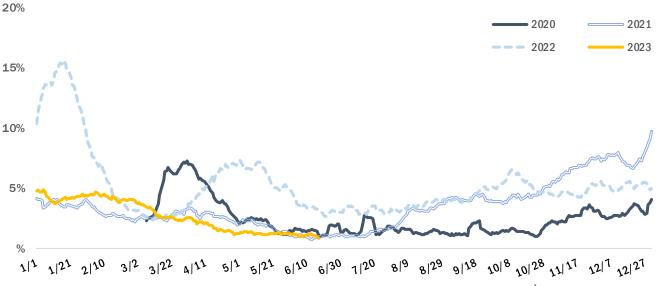
Source: U.S. Department of Health and Human Services HHS Protect

The seven-day rolling average of hospital patients admitted with a laboratory-confirmed COVID-19 remained close to or below two during the most recent reporting week. The number is the daily average of the previous seven days; for example, the value for May 28 is the daily average for the days of May 21 through May 27.

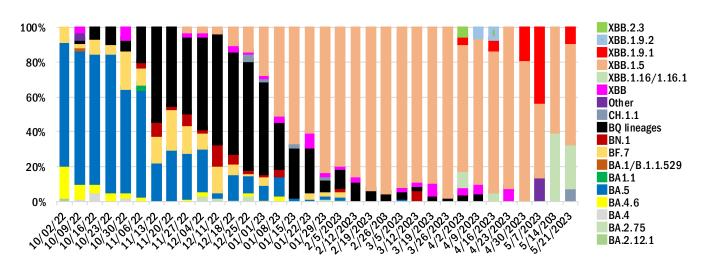
Syndromic Surveillance

The Electronic Surveillance System for the Early Notification of Community-based Epidemics (ESSENCE) reflects all individual visits from participating emergency departments¹, to identify visits for COVID-Like Illness (CLI). During this reporting period the proportion of emergency visits in participating departments that included CLI was about 1%, less than the same time in 2022.

Percent of Emergency Visits with COVID-Like Illness Seven-Day Rolling Average, over Calendar Year



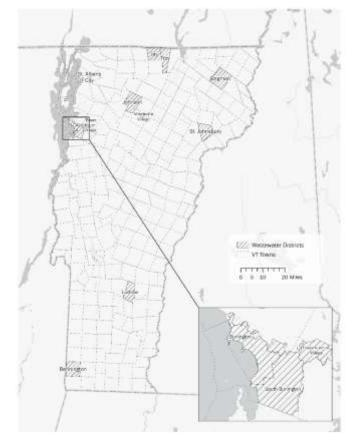
Source: Electronic Surveillance System for the Early Notification of Community-based Epidemics (ESSENCE)



Proportion of sequenced variants

"Other" specimen during the week of 5/7 was XBF.5, a recombinant of BA.5.2.3 and CJ.1. (Sources: Broad; Aegis; Helix; LabCorp; Quest; Health Department Whole Genome Sequencing program)

¹ All Vermont hospitals and two urgent care clinics are included in ESSENCE.



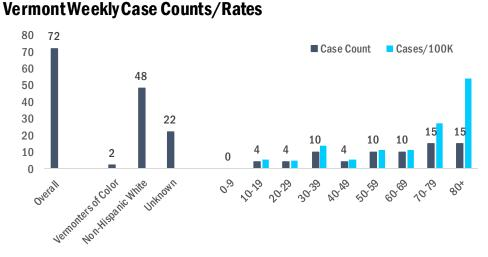
Wastewater Monitoring

Vermont wastewater districts participating with the National Wastewater Surveillance System (NWSS).

There are more increases than decreases this week.

NWSS Site	15-day % change				
Bennington	Increase between 100%-999%				
Brighton	Decrease between 10%-99%				
Burlington (Main plant)	Increase between 100%-999%				
Burlington (North plant)	Decrease between 10%-99%				
Essex Junction	Increase between 100%-999%				
Ludlow	Decrease between 10%-99%				
South Burlington	*				
St. Albans City	Increase of 1000% or more				
St. Johnsbury	Increase between 100%-999%				
Troy / Jay WWTP	Increase between 100%-999%				
Winooski	Increase between 100%-999%				

Identified Cases



Note: Case counts and rates are calculated by *confirmed* and *probable* cases reported to the Health Department.

To calculate rates, counts are divided by 2019 Vermont population estimates for respective category and expressed per 100,000 in each category.

Due to a high number of cases missing race/ethnicity data, rates are not provided for race/ethnicity categories.

COVID-19 Outbreaks Reported June 13 to June 19

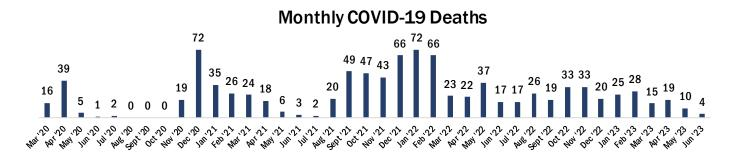
For purposes of this report, an outbreak is defined as three or more epidemiologically linked cases of COVID-19, where at least one such case has been laboratory or otherwise clinically confirmed as COVID-19.

Facility type	New Outbreaks Reported 6/13- 6/19				
Long-term Care (LTC)	2				
Non-LTC Healthcare	1				
Correctional Facility	1				
School/childcare	-				
Other	-				

County	New Outbreaks Reported 6/13 - 6/19				
Addison	1				
Bennington	1				
Caledonia	-				
Chittenden	2				
Essex	-				
Franklin	-				
Grand Isle	-				
Lamoille	-				
Orange	-				
Orleans	-				
Rutland	-				
Washington	-				
Windham	-				
Windsor	-				

Cumulative COVID-19 Deaths as of June 17, 2023

	Age group								
Total	Under 10	10-19	20-29	30-39	40-49	50-59	60-69	70-79	80+
979	1	0	2	11	19	67	101	227	551



Note: Deaths are from registered death certificates and represent preliminary data. A change in death count may represent new deaths, corrections, or other updates.

Data Source: Vermont Department of Health Vital Statistics System.

For more information about this report, please contact john.davy@vermont.gov