

# Weekly COVID-19 Surveillance Report

**December 27, 2023** 

# Report Timeframe: December 17 to December 23, 2023

**Statewide hospitalization levels: Low**. New COVID-19 admissions are below 10 per 100,000 Vermonters per day.

New hospital admissions of patients with COVID-19, last 7 days: 8.17 per 100K
 51 total new admissions with COVID-19.

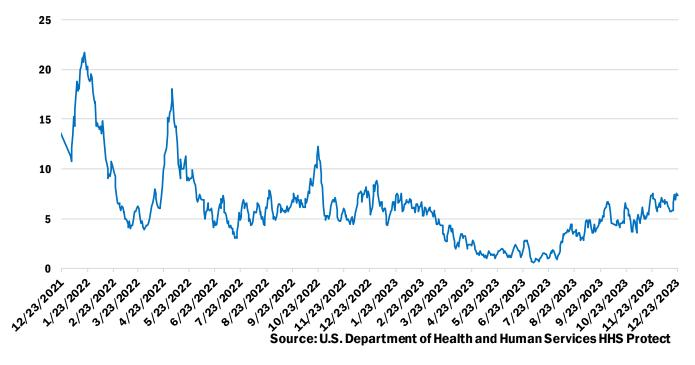
The hospitalizations dataset contains day-level data reported from all Vermont hospitals each Tuesday. Reported numbers are subject to correction.

The number of reportable COVID-19 cases is still available in this report, below. Laboratory-confirmed and diagnosed COVID-19 cases and COVID-19 outbreaks must still be reported to the Vermont Department of Health

Vermont Department of Health recommendations: Preventing COVID-19 (healthvermont.gov)

# **Hospitalizations Over Time**

# Daily Hospitalizations With COVID-19 Diagnosis Seven-Day Rolling Average

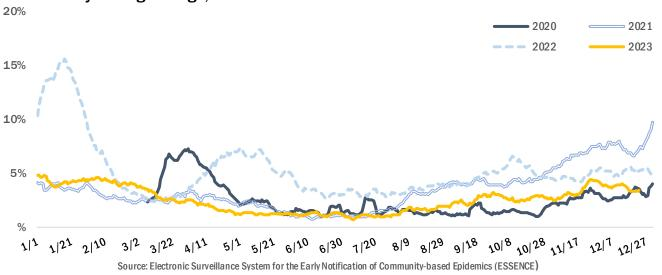


The seven-day rolling average of hospital patients was around six to seven during the most recent week. The number is the daily average of the previous seven days; for example, the value for May 28 is the daily average for the days of May 21 through May 27.

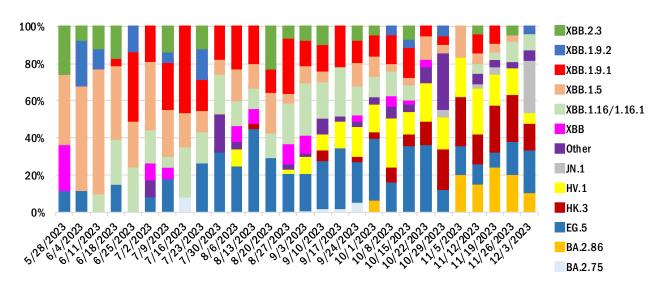
# **Syndromic Surveillance**

The Electronic Surveillance System for the Early Notification of Community-based Epidemics (ESSENCE) reflects all visits from participating emergency departments<sup>1</sup>, to identify visits for COVID-Like Illness (CLI). During this reporting period the proportion of emergency visits in participating departments that included CLI was around 3.5%, lower than the same time in 2021 and 2022.

## Percent of Emergency Visits with COVID-Like Illness Seven-Day Rolling Average, over Calendar Year



# **Proportion of Sequenced Variants**



HV.1, EG.5, and HK.3 have been the most common circulating variants this fall. BA.2.86 and JN.1 have appeared more recently. (Sources: LabCorp, Quest, Helix, Health Department Whole Genome Sequencing program).

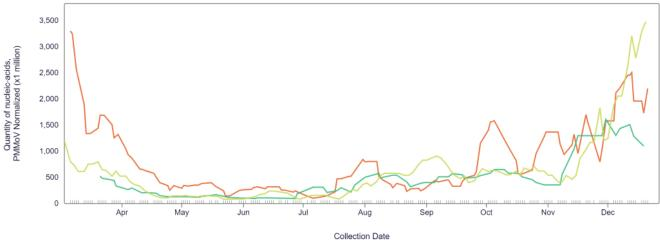
<sup>&</sup>lt;sup>1</sup> All Vermont hospitals and two urgent care clinics are included in ESSENCE.

#### **Wastewater Monitoring**

Three Vermont wastewater districts participate in <u>WastewaterSCAN</u>. WastewaterSCAN sites began submitting samples in the Spring of 2023. These data are reported in graph form to show levels and trends over time.

Concentrations remain higher than early summer levels and are increasing or plateaued at most sites. Week-to-week fluctuations are expected.

SARS-CoV-2, Vermont

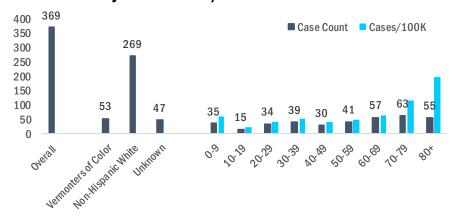


- Sample collected
- Montpelier, VT (Montpelier Water Resource Recovery Facility)
- South Burlington, VT (South Burlington-Airport Parkway WWTF)
  Essex Junction, VT (City of Essex Junction Wastewater Treatment Facility)

Gaps in data reporting through the <u>National Wastewater Surveillance System</u> remain due to a contract change. Data for sites in Bennington, Chittenden, Franklin, and Windsor Counties are available on the <u>Biobot Analytics</u> website. Data for Burlington's North and Main plants are available through <u>Burlington's Wastewater Monitoring Report</u>.

#### **Identified Cases**

# **VermontWeekly Case Counts/Rates**



Note: Case counts and rates are calculated by *confirmed* and *probable* cases reported to the Health Department.

To calculate rates, counts are divided by 2019 Vermont population estimates for respective category and expressed per 100,000 in each category.

Due to a high number of cases missing race/ethnicity data, rates are not provided for race/ethnicity categories.

#### **COVID-19 Outbreaks Reported December 19 to December 25**

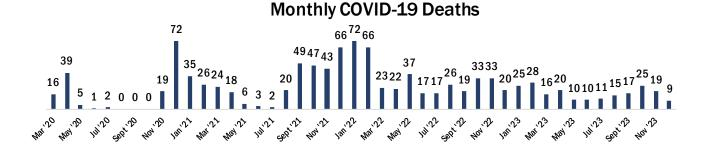
For purposes of this report, an outbreak is defined as three or more epidemiologically linked cases of COVID-19, where at least one such case has been laboratory or otherwise clinically confirmed as COVID-19.

Facility type	New Outbreaks Reported 12/19 - 12/25				
Long-term Care (LTC)	6				
Non-LTC Healthcare	-				
Correctional Facility	-				
School/childcare	4				
Other	-				

County	New Outbreaks Reported 12/19- 12/25					
Addison	-					
Bennington	-					
Caledonia	-					
Chittenden	1					
Essex	-					
Franklin	2					
Grand Isle	-					
Lamoille	-					
Orange	1					
Orleans	3					
Rutland	1					
Washington	-					
Windham	-					
Windsor	2					

# **Cumulative COVID-19 Deaths as of December 23, 2023**

	Age group									
Total	Under 10	10-19	20-29	30-39	40-49	50-59	60-69	70-79	80+	
1083	1	0	2	11	20	72	107	248	622	-



Note: Deaths are from registered death certificates and represent preliminary data. A change in death count may represent new deaths, corrections, or other updates.

Data Source: Vermont Department of Health Vital Statistics System.

For more information about this report, please contact john.davy@vermont.gov