

Weekly COVID-19 Surveillance Report

November 1, 2023

Report Timeframe: October 22 to October 28, 2023

Statewide hospitalization levels: Low. New COVID-19 admissions are below 10 per 100,000 Vermonters per day.

New hospital admissions of patients with COVID-19, last 7 days: 4.81 per 100K
30 total new admissions with COVID-19.

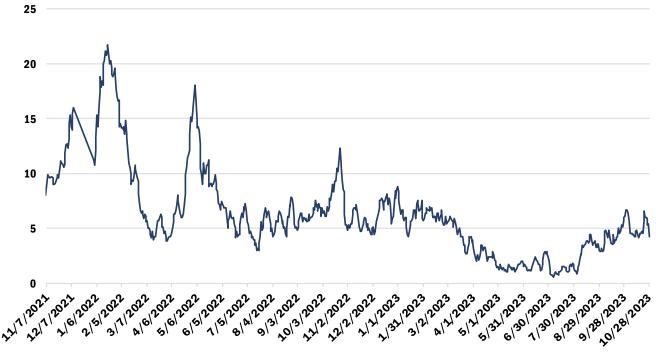
The hospitalizations dataset contains day-level data reported from all Vermont hospitals each Tuesday. Reported numbers are subject to correction.

The number of reportable COVID-19 cases is still available in this report, below. Laboratory-confirmed and diagnosed COVID-19 cases and COVID-19 outbreaks must still be reported to the Vermont Department of Health

Vermont Department of Health recommendations: Preventing COVID-19 (healthvermont.gov)

Hospitalizations Over Time

Daily Hospitalizations With COVID-19 Diagnosis Seven-Day Rolling Average



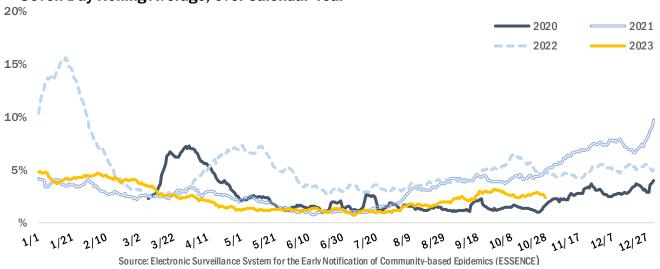
Source: U.S. Department of Health and Human Services HHS Protect

The seven-day rolling average of hospital patients was around five to seven during the most recent week. The number is the daily average of the previous seven days; for example, the value for May 28 is the daily average for the days of May 21 through May 27.

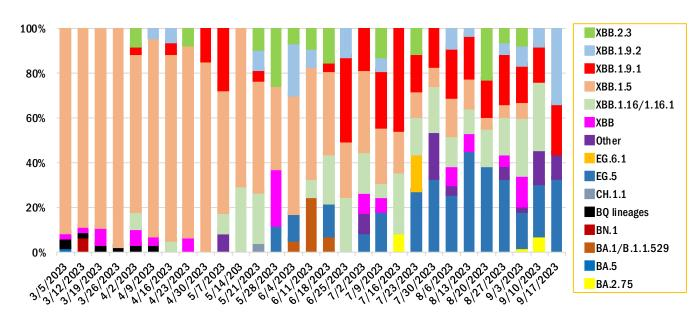
Syndromic Surveillance

The Electronic Surveillance System for the Early Notification of Community-based Epidemics (ESSENCE) reflects all visits from participating emergency departments¹, to identify visits for COVID-Like Illness (CLI). During this reporting period the proportion of emergency visits in participating departments that included CLI was 2 to 3%, lower than the same time in 2021 and 2022.

Percent of Emergency Visits with COVID-Like Illness Seven-Day Rolling Average, over Calendar Year



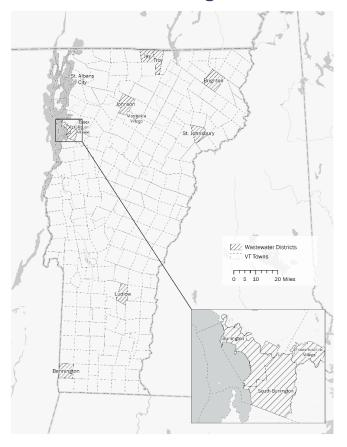
Proportion of sequenced variants



(Sources: LabCorp, Quest, Helix, Health Department Whole Genome Sequencing program).

¹ All Vermont hospitals and two urgent care clinics are included in ESSENCE.

Wastewater Monitoring



Several Vermont wastewater districts participate in the <u>National Wastewater Surveillance System (NWSS)</u> and/or <u>WastewaterSCAN</u>.

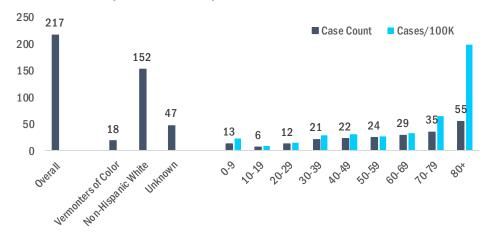
There will be a data gap over the coming weeks for most sites due to a laboratory contract transition for the National Wastewater Surveillance System (NWSS) sites.

NWSS Site	Current Trend
Bennington	*
Brighton	*
Burlington (Main plant)	*
Burlington (North plant)	*
Essex Junction	Plateau
Montpelier	Plateau
Ludlow	*
South Burlington	Sustained Decrease
St. Albans City	*
St. Johnsbury	*
Troy / Jay WWTP	*
Winooski	*

^{*}Data will be reported when available.

Identified Cases

VermontWeeklyCaseCounts/Rates



Note: Case counts and rates are calculated by confirmed and probable cases reported to the Health Department.

To calculate rates, counts are divided by 2019 Vermont population estimates for respective category and expressed per 100,000 in each category.

Due to a high number of cases missing race/ethnicity data, rates are not provided for race/ethnicity categories.

COVID-19 Outbreaks Reported October 24 to October 30

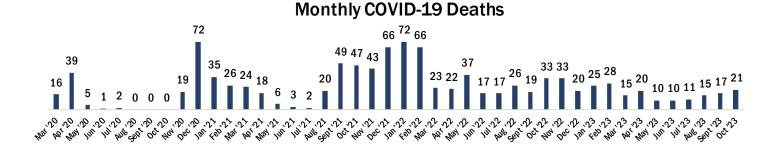
For purposes of this report, an outbreak is defined as three or more epidemiologically linked cases of COVID-19, where at least one such case has been laboratory or otherwise clinically confirmed as COVID-19.

Facility type	New Outbreaks Reported 10/24 - 10/30				
Long-term Care (LTC)	1				
Non-LTC Healthcare	-				
Correctional Facility	-				
School/childcare	1				
Other	1				

County	New Outbreaks Reported 10/24- 10/30				
Addison	-				
Bennington	-				
Caledonia	-				
Chittenden	-				
Essex	-				
Franklin	-				
Grand Isle	-				
Lamoille	-				
Orange	1				
Orleans	-				
Rutland	-				
Washington	2				
Windham	-				
Windsor	-				

Cumulative COVID-19 Deaths as of October 28, 2023

	Age group									
Total	Under 10	10-19	20-29	30-39	40-49	50-59	60-69	70-79	80+	
1050	1	0	2	11	20	71	105	240	600	-



Note: Deaths are from registered death certificates and represent preliminary data. A change in death count may represent new deaths, corrections, or other updates.

Data Source: Vermont Department of Health Vital Statistics System.

For more information about this report, please contact john.davy@vermont.gov