

March 1, 2023

Report Timeframe: February 19 to February 25, 2023

Statewide community levels: Low. For this seven-day reporting period, the rate of new COVID-19 cases per 100,000 Vermonters is below 200. New COVID-19 admissions are below 10 per 100,000 Vermonters per day, and the percent of staffed hospital beds occupied by COVID-19 is below 10%.

- New COVID-19 cases, last 7 days: 56.09 per 100k (decrease from last week)
 Weekly case count: 350
- New hospital admissions of patients with COVID-19, last 7 days: 5.93 per 100K
 37 total new admissions with COVID-19 (decrease from last week)
- Percent of staffed inpatient beds occupied by patients with COVID-19 (7-day average): 2.92% (decrease from last week)

Vermont Department of Health recommendations: Preventing COVID-19 (healthvermont.gov)

CDC recommendations: <u>COVID-19 by County | CDC</u>

Hospitalizations Over Time



Daily Hospitalizations With COVID-19 Diagnosis Seven-Day Rolling Average

Source: U.S. Department of Health and Human Services Unified Hospital Data Surveillance System (UHDSS)

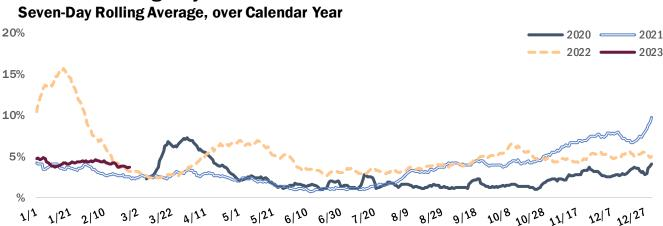
The seven-day rolling average of hospital patients admitted with a laboratory-confirmed COVID-19 has hovered around six during the most recent seven-day period. The number is the daily average of the previous seven days; for example, the value for May 28 is the daily average for the days of May 21 through May 27.

Percent of Emergency Visits with COVID-Like Illness

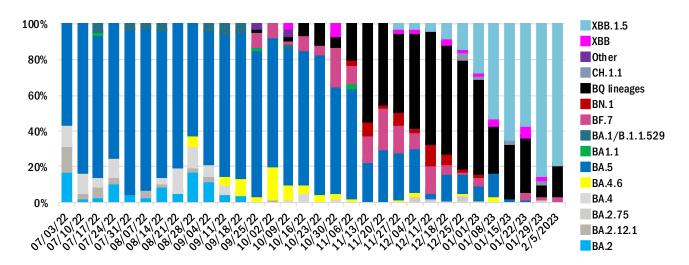
Syndromic Surveillance

Vermont is using the Electronic Surveillance System for the Early Notification of Community-based Epidemics (ESSENCE), which provides all individual emergency department visits from participating emergency departments¹, to identify Emergency Department visits for COVID-Like Illness (CLI).

During this reporting period the proportion of emergency visits in participating emergency departments that included CLI was around or below 4%, slightly higher than the same period in 2022, which had recently seen a steep decline, and higher than the same dates in 2021.



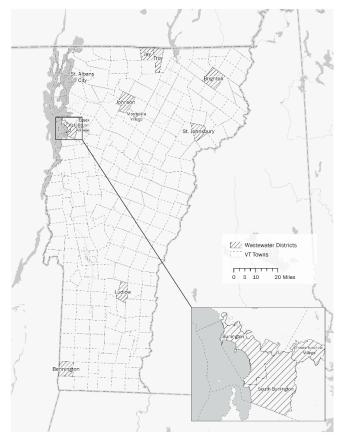
Source: Electronic Surveillance System for the Early Notification of Community-based Epidemics (ESSENCE)



Proportion of sequenced variants

XBB.1.5 was the predominant lineage among sequenced samples for those collected in the two weeks leading up to February 5, 2023. (Sources: Broad; Aegis; Helix; LabCorp; Quest; Health Department Whole Genome Sequencing program)

¹ All Vermont hospitals and two urgent care clinics are included in ESSENCE.



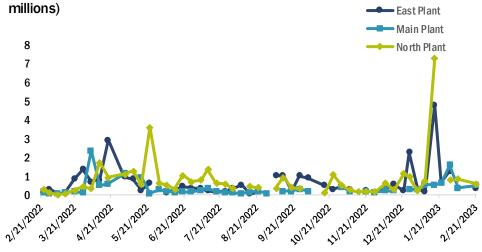
Wastewater Monitoring

Vermont wastewater districts participating with the National Wastewater Surveillance System (NWSS). March 1 note: these data are as of February 24th.

N WSS Site	15-day % change
Bennington	Decrease between 10%-99%
Brighton	Decrease between 10%-99%
Essex Junction	Increase between 10%-99%
Johnson	*
Ludlow	Decrease between 10%-99%
Morrisville	*
South Burlington	Decrease between 10%-99%
St. Albans City	Increase between 10%-99%
St. Johnsbury	Increase between 10%-99%
Troy / Jay WWTP	Decrease between 10%-99%
Winooski	Decrease between 10%-99%

*Trend data will be reported when available

In addition to Vermont's NWSS sites, the City of Burlington has been collecting samples in collaboration with the Health Department and research partners at the University of Vermont and at Dartmouth-Hitchcock Medical Center. Burlington has been collecting data since August 2020, and reports on the 24-hour viral concentration (as genomes per liter) of SARS-CoV-2 ribonucleic acid (RNA) collected at the city's three wastewater plants.

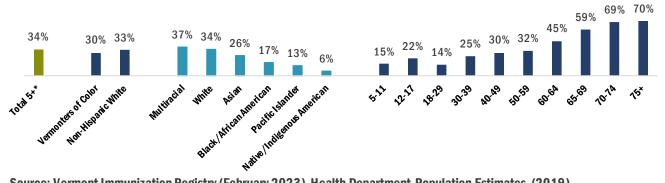


Burlington Wastewater SARS-CoV-2 Counts (Genome/liter,

For the week of 2/21/23, there was an increase at the Main Plant and a decrease at the North Plant since the previous reading on 2/6. The East plant was significantly lower than its most recent meeting on 1/30. (Source: <u>City of</u> <u>Burlington:</u> <u>burlingtonvt.gov</u>)

Vaccination Rate





Source: Vermont Immunization Registry (February 2023), Health Department Population Estimates (2019)

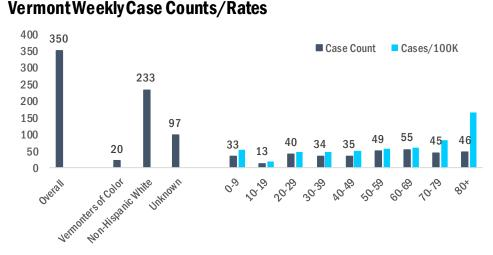
Note: Race/ethnicity information is missing for 5% of vaccinated individuals. Population denominators are from 2019 population estimates so percentages shown are an estimate which may vary from the true proportion in the population, particularly for smaller groups.

On October 26, 2022, Vermont began reporting the percent of the population age 5 and older that has received an updated, bivalent booster dose since September 1, 2022.

<u>COVID-19 vaccination rates</u> for Vermonters who identify as Pacific Islanders or Native American, Indigenous, or First Nation have been substantially lower than rates for other Vermonters. In addition, the number of people in the Vermont Immunization Registry who identify as Pacific Islanders or Native American, Indigenous, or First Nation are much lower than our Vermont Department of Health population estimates. These findings could be due to one or more of the following:

- 1) Pacific Islanders and Native/Indigenous Americans are less likely to report their race.
- 2) Pacific Islanders and Native/Indigenous Americans are receiving fewer vaccinations.
- 3) Health Department population estimates are overestimating the true population.
- 4) Race and ethnicity are collected by providers in a way that does not align with how people identify.

Identified Cases



Note: Case counts and rates are calculated by *confirmed* and *probable* cases reported to the Health Department.

To calculate rates, counts are divided by 2019 Vermont population estimates for respective category and expressed per 100,000 in each category.

Due to a high number of cases missing race/ethnicity data, rates are not provided for race/ethnicity categories.



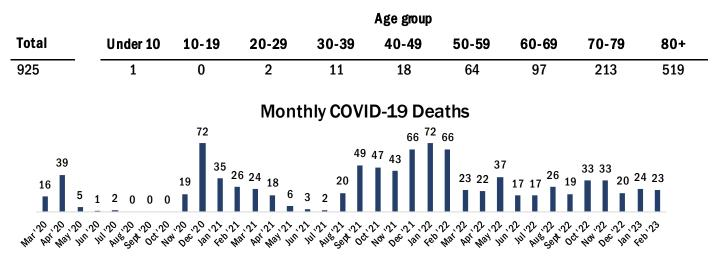
COVID-19 Outbreaks Reported February 21 through February 27

For purposes of this report, an outbreak is defined as three or more epidemiologically linked cases of COVID-19, where at least one such case has been laboratory or otherwise clinically confirmed as COVID-19.

Facility type	New Outbreaks Reported 2/21 - 2/27
Long-term Care (LTC)	5
Non-LTC Healthcare	-
Correctional Facility	-
School/childcare	-
Other	-

County	New Outbreaks Reported 2/21-2/27
Addison	-
Bennington	-
Caledonia	-
Chittenden	2
Essex	-
Franklin	-
Grand Isle	-
Lamoille	-
Orange	-
Orleans	-
Rutland	1
Washington	1
Windham	1
Windsor	-

Cumulative COVID-19 Deaths as of February 25, 2023



Note: Deaths are from registered death certificates and represent preliminary data. A change in death count may represent new deaths, corrections, or other updates.

Data Source: Vermont Department of Health Vital Statistics System.

For more information about this report, please contact <u>john.davy@vermont.gov</u>